The Supplemental Nutrition Assistance Program (SNAP) issues monthly electronic benefits that can be used to purchase food at authorized retail food stores. Eligibility and benefit levels are based on household size, income and other factors.

Who Benefits from SNAP?

2.9 Million **New York Recipients**

14% of the population (about 1 out of every 7)

SNAP In New York State

Total Persons: **2,961,711** Est. Annual Benefits Issued: **\$7,483,428,420** Total Households: 1,732,549

Most **SNAP** Recipients in **New York** are Children, Elderly, or Disabled.









SNAP Economic Impact in New York

Studies* estimate that \$1 in SNAP benefits generates \$1.54 in economic activity.

Annual \$
Est. Total:

Billion





Generates:

For more information on SNAP, please visit: NY State SNAP: otda.ny.gov/programs/snap USDA SNAP Data: fns.usda.gov/snap



Office of Temporary and Disability Assistance

The Supplemental Nutrition Assistance Program (SNAP) issues monthly electronic benefits that can be used to purchase food at authorized retail food stores. Eligibility and benefit levels are based on household size, income and other factors.

Who Benefits from SNAP?

2,800,000New York Recipients

14% of the population (about 1 out of every 7)

SNAP In Your District

Total Persons: 42,729 Total Households: 27,634 Est. Annual Benefits Issued: \$113,214,264

Most **SNAP** Recipients in **your district** are **Children**, **Elderly**, or **Disabled**.



30%

Children



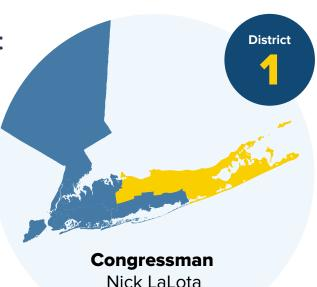
21%

Elderly



10%

Non-Elderly Disabled



SNAP Economic Impact in your district

Studies* estimate that \$1 in **SNAP** benefits generates \$1.54 in economic activity.

District State
Est. Total:

⁵113





Generates:

Million

(\$)

(\$)



The Supplemental Nutrition Assistance Program (SNAP) issues monthly electronic benefits that can be used to purchase food at authorized retail food stores. Eligibility and benefit levels are based on household size, income and other factors.

Who Benefits from SNAP?

2,800,000New York Recipients

14% of the population (about 1 out of every 7)

SNAP In Your District

Total Persons: 83,704 Total Households: 50,887 Est. Annual Benefits Issued: \$219,751,560

Most **SNAP** Recipients in **your district** are **Children**, **Elderly**, or **Disabled**.



34%

Children



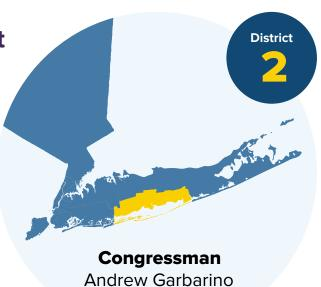
17%

Elderly



8%

Non-Elderly Disabled



SNAP Economic Impact in your district

Studies* estimate that \$1 in **SNAP** benefits generates \$1.54 in economic activity.

District \$ 219
Est. Total:







Generates:



SNAF

The Supplemental Nutrition Assistance Program (SNAP) issues monthly electronic benefits that can be used to purchase food at authorized retail food stores. Eligibility and benefit levels are based on household size, income and other factors.

Who Benefits from SNAP?

2,800,000 **New York Recipients**

14% of the population (about 1 out of every 7)

SNAP In Your District

28,015 19.446 Est. Annual Benefits Issued: \$72,789,888 **Total Persons: Total Households:**

Most **SNAP** Recipients in your district are Children, Elderly, or Disabled.



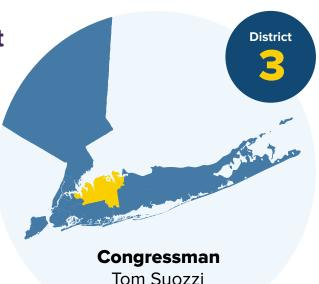
Children



Elderly



Non-Elderly Disabled



SNAP Economic Impact in your district

Studies* estimate that \$1 in SNAP benefits generates \$1.54 in economic activity.







Generates:







The Supplemental Nutrition Assistance Program (SNAP) issues monthly electronic benefits that can be used to purchase food at authorized retail food stores. Eligibility and benefit levels are based on household size, income and other factors.

Who Benefits from SNAP?

2,800,000New York Recipients

14% of the population (about 1 out of every 7)

SNAP In Your District

Total Persons: 29,926 Total Households: 20,834 Est. Annual Benefits Issued: \$71,100,168

Most **SNAP** Recipients in **your district** are **Children**, **Elderly**, or **Disabled**.



24%

Children



34%

Elderly



15%

Non-Elderly Disabled



SNAP Economic Impact in your district

Studies* estimate that \$1 in **SNAP** benefits generates \$1.54 in economic activity.

District Est. Total:







Generates:

\$109
Million



The Supplemental Nutrition Assistance Program (SNAP) issues monthly electronic benefits that can be used to purchase food at authorized retail food stores. Eligibility and benefit levels are based on household size, income and other factors.

Who Benefits from SNAP?

2,800,000New York Recipients

SNAP In Your District

Total Persons: **133,262** Total Households: **79,556**

Est. Annual Benefits Issued: \$371,655,792

Most **SNAP** Recipients in **your district** are **Children**, **Elderly**, or **Disabled**.



32%

Children



24%

Elderly



8%

Non-Elderly Disabled



SNAP Economic Impact in your district

Studies* estimate that \$1 in **SNAP** benefits generates \$1.54 in economic activity.

District \$371
Est. Total:





\$572 Million

Generates:





SNAF

The Supplemental Nutrition Assistance Program (SNAP) issues monthly electronic benefits that can be used to purchase food at authorized retail food stores. Eligibility and benefit levels are based on household size, income and other factors.

Who Benefits from SNAP?

2,800,000 **New York Recipients**

14% of the population (about 1 out of every 7)

SNAP In Your District

Total Persons: 93,886 Est. Annual Benefits Issued: \$268,699,512 Total Households: **60.318**

Most **SNAP** Recipients in your district are Children, Elderly, or Disabled.



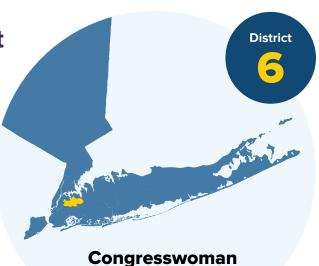
Children



Elderly



Non-Elderly Disabled



Grace Meng

SNAP Economic Impact in your district

Studies* estimate that \$1 in **SNAP** benefits generates \$1.54 in economic activity.









Generates:



The Supplemental Nutrition Assistance Program (SNAP) issues monthly electronic benefits that can be used to purchase food at authorized retail food stores. Eligibility and benefit levels are based on household size, income and other factors.

Who Benefits from SNAP?

2,800,000New York Recipients

SNAP In Your District

Total Persons: **146,306** Total Households: **80,665**

Est. Annual Benefits Issued: **\$398.531.376**

Most **SNAP** Recipients in **your district** are **Children**, **Elderly**, or **Disabled**.



34%

Children



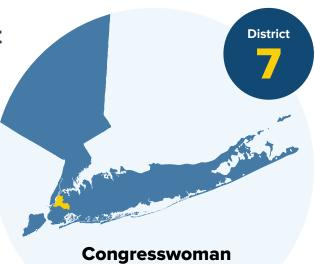
21%

Elderly



7%

Non-Elderly Disabled



Congresswoman Nydia M. Velazquez

SNAP Economic Impact in your district

Studies* estimate that \$1 in **SNAP** benefits generates \$1.54 in economic activity.

District \$\square\$
Est. Total:

\$398





Generates:

\$613
Million



The Supplemental Nutrition Assistance Program (SNAP) issues monthly electronic benefits that can be used to purchase food at authorized retail food stores. Eligibility and benefit levels are based on household size, income and other factors.

Who Benefits from SNAP?

2,800,000New York Recipients

SNAP In Your District

Total Persons: 201,200 Total Households: 119,453 Est. Annual Benefits Issued: \$558,421,992

Most **SNAP** Recipients in **your district** are **Children**, **Elderly**, or **Disabled**.

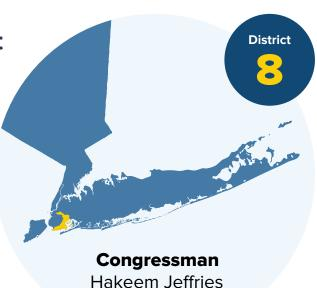


Children Elderly



9%

Non-Elderly Disabled



SNAP Economic Impact in your district

Studies* estimate that \$1 in **SNAP** benefits generates \$1.54 in economic activity.

District \$ 558
Est. Total:







Generates:



The Supplemental Nutrition Assistance Program (SNAP) issues monthly electronic benefits that can be used to purchase food at authorized retail food stores. Eligibility and benefit levels are based on household size, income and other factors.

Who Benefits from SNAP?

2,800,000New York Recipients

14% of the population (about 1 out of every 7)

SNAP In Your District

Total Persons: **171,678**

Total Households: 97.920

Est. Annual Benefits Issued: **\$463.629.072**

Most **SNAP** Recipients in **your district** are **Children**, **Elderly**, or **Disabled**.



32%

Children



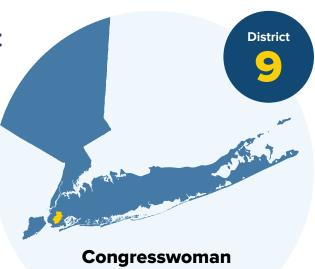
20%

Elderly



8%

Non-Elderly Disabled



Congresswomar Yvette D. Clarke

SNAP Economic Impact in your district

Studies* estimate that \$1 in **SNAP** benefits generates \$1.54 in economic activity.



463





Generates:

\$713
Million



The Supplemental Nutrition Assistance Program (SNAP) issues monthly electronic benefits that can be used to purchase food at authorized retail food stores. Eligibility and benefit levels are based on household size, income and other factors.

Who Benefits from SNAP?

2,800,000New York Recipients

14% of the population (about 1 out of every 7)

SNAP In Your District

Total Persons: 115,398 Total Households: 68,775 Est. Annual Benefits Issued: \$319,289,700

Most **SNAP** Recipients in **your district** are **Children**, **Elderly**, or **Disabled**.



27%

Children



31%

Elderly



8%

Non-Elderly Disabled



SNAP Economic Impact in your district

Studies* estimate that \$1 in **SNAP** benefits generates \$1.54 in economic activity.

District \$319
Est. Total:





Generates:

\$491
Million



The Supplemental Nutrition Assistance Program (SNAP) issues monthly electronic benefits that can be used to purchase food at authorized retail food stores. Eligibility and benefit levels are based on household size, income and other factors.

Who Benefits from SNAP?

2,800,000New York Recipients

14% of the population (about 1 out of every 7)

SNAP In Your District

Total Persons: 121,536 Total Households: 69,257 Est. Annual Benefits Issued: \$335,525,736

Most **SNAP** Recipients in **your district** are **Children**, **Elderly**, or **Disabled**.



31%

Children



29%

Elderly



8%

Non-Elderly Disabled



SNAP Economic Impact in your district

Studies* estimate that \$1 in **SNAP** benefits generates \$1.54 in economic activity.

District \$ 335 Est. Total:





\$516 Million

Generates:



The Supplemental Nutrition Assistance Program (SNAP) issues monthly electronic benefits that can be used to purchase food at authorized retail food stores. Eligibility and benefit levels are based on household size, income and other factors.

Who Benefits from SNAP?

2,800,000New York Recipients

14% of the population (about 1 out of every 7)

SNAP In Your District

Total Persons: 40,337 Total Households: 30,434 Est. Annual Benefits Issued: \$115,303,728

Most **SNAP** Recipients in **your district** are **Children**, **Elderly**, or **Disabled**.



18%

Children



35%

Elderly



13%

Non-Elderly Disabled



SNAP Economic Impact in your district

Studies* estimate that \$1 in **SNAP** benefits generates \$1.54 in economic activity.

District \$\frac{\partial}{2}\$
Est. Total:

115





Generates:

Million

(\$0)



SNAF

The Supplemental Nutrition Assistance Program (SNAP) issues monthly electronic benefits that can be used to purchase food at authorized retail food stores. Eligibility and benefit levels are based on household size, income and other factors.

Who Benefits from SNAP?

2,800,000 **New York Recipients**

14% of the population (about 1 out of every 7)

SNAP In Your District

Total Persons: 220.555 Est. Annual Benefits Issued: \$624,695,184 Total Households: 142,150

Most **SNAP** Recipients in your district are Children, Elderly, or Disabled.



Children



Elderly



Non-Elderly Disabled



Adriano Espaillat

Generates:

SNAP Economic Impact in your district

Studies* estimate that \$1 in **SNAP** benefits generates \$1.54 in economic activity.









The Supplemental Nutrition Assistance Program (SNAP) issues monthly electronic benefits that can be used to purchase food at authorized retail food stores. Eligibility and benefit levels are based on household size, income and other factors.

Who Benefits from SNAP?

2,800,000New York Recipients

SNAP In Your District

Total Persons: 159,636 Total Households: 93,353 Est. Annual Benefits Issued: \$442,071,252

Most **SNAP** Recipients in your district are Children, Elderly, or Disabled.



36%

Children



21%

Elderly



8%

Non-Elderly Disabled



SNAP Economic Impact in your district

Studies* estimate that \$1 in **SNAP** benefits generates \$1.54 in economic activity.



442





Generates:

\$680 Million

For more information on SNAP, please see:

NY State SNAP: otda.ny.gov/programs/snap

USDA SNAP Data: fns.usda.gov/snap

NEW YORK and Disability Assistance

The Supplemental Nutrition Assistance Program (SNAP) issues monthly electronic benefits that can be used to purchase food at authorized retail food stores. Eligibility and benefit levels are based on household size, income and other factors.

Who Benefits from SNAP?

2,800,000New York Recipients

SNAP In Your District

Total Persons: 272,857 Total Households: 158,306 Est. Annual Benefits Issued: \$757,457,448

Most **SNAP** Recipients in **your district** are **Children**, **Elderly**, or **Disabled**.



35%

Children



16%

Elderly



10%

Non-Elderly Disabled



SNAP Economic Impact in your district

Studies* estimate that \$1 in **SNAP** benefits generates \$1.54 in economic activity.



757





Generates:

\$1.16
Billion
(\$)



The Supplemental Nutrition Assistance Program (SNAP) issues monthly electronic benefits that can be used to purchase food at authorized retail food stores. Eligibility and benefit levels are based on household size, income and other factors.

Who Benefits from SNAP?

2,800,000New York Recipients

14% of the population (about 1 out of every 7)

SNAP In Your District

Total Persons: **82,509** Total Households: **48,711** Est. Annual Benefits Issued: **\$208,970,064**

Most **SNAP** Recipients in your district are Children, Elderly, or Disabled.

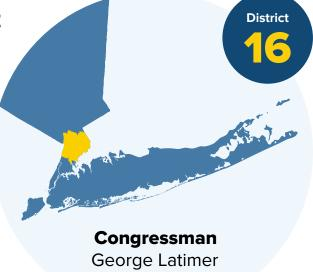


Children

20% Elderly



9%
Non-Elderly
Disabled



SNAP Economic Impact in your district

Studies* estimate that \$1 in **SNAP** benefits generates \$1.54 in economic activity.

District \$ 208
Est. Total:





\$321 Million (\$)

Generates:



The Supplemental Nutrition Assistance Program (SNAP) issues monthly electronic benefits that can be used to purchase food at authorized retail food stores. Eligibility and benefit levels are based on household size, income and other factors.

Who Benefits from SNAP?

2,800,000New York Recipients

14% of the population (about 1 out of every 7)

SNAP In Your District

Total Persons: 66,704 Total Households: 27,717 Est. Annual Benefits Issued: \$155,166,432

Most **SNAP** Recipients in **your district** are **Children**, **Elderly**, or **Disabled**.





SNAP Economic Impact in your district

Studies* estimate that \$1 in **SNAP** benefits generates \$1.54 in economic activity.









Generates:



The Supplemental Nutrition Assistance Program (SNAP) issues monthly electronic benefits that can be used to purchase food at authorized retail food stores. Eligibility and benefit levels are based on household size, income and other factors.

Who Benefits from SNAP?

2,800,000New York Recipients

14% of the population (about 1 out of every 7)

SNAP In Your District

Total Persons: **70.742**

Total Households: 35.784

Est. Annual Benefits Issued: \$164,604,384

Most **SNAP** Recipients in **your district** are **Children**, **Elderly**, or **Disabled**.



41%

Children



15%

Elderly



9%

Non-Elderly Disabled



SNAP Economic Impact in your district

Studies* estimate that \$1 in **SNAP** benefits generates \$1.54 in economic activity.

District \$ 164
Est. Total:







Generates:



SNAF

The Supplemental Nutrition Assistance Program (SNAP) issues monthly electronic benefits that can be used to purchase food at authorized retail food stores. Eligibility and benefit levels are based on household size, income and other factors.

Who Benefits from SNAP?

2,800,000 **New York Recipients**

14% of the population (about 1 out of every 7)

SNAP In Your District

Total Persons: 88,886 Est. Annual Benefits Issued: \$200,490,480 Total Households: **51.221**

Most **SNAP** Recipients in your district are Children, Elderly, or Disabled.



Children



Elderly



Non-Elderly Disabled



SNAP Economic Impact in your district

Studies* estimate that \$1 in SNAP benefits generates \$1.54 in economic activity.

District Est. Total:





Generates:



The Supplemental Nutrition Assistance Program (SNAP) issues monthly electronic benefits that can be used to purchase food at authorized retail food stores. Eligibility and benefit levels are based on household size, income and other factors.

Who Benefits from SNAP?

2,800,000New York Recipients

14% of the population (about 1 out of every 7)

SNAP In Your District

Total Persons: **78,573** Total Households: **44,115** Est. Annual Benefits Issued: **\$185,504,904**

Most **SNAP** Recipients in your district are Children, Elderly, or Disabled.



34%

Children



15%

Elderly



12%

Non-Elderly Disabled



SNAP Economic Impact in your district

Studies* estimate that \$1 in **SNAP** benefits generates \$1.54 in economic activity.

District \$\frac{\$}{5}\$
Est. Total:

*1*85





Generates:

Million







The Supplemental Nutrition Assistance Program (SNAP) issues monthly electronic benefits that can be used to purchase food at authorized retail food stores. Eligibility and benefit levels are based on household size, income and other factors.

Who Benefits from SNAP?

2,800,000New York Recipients

14% of the population (about 1 out of every 7)

SNAP In Your District

Total Persons: 89.317

Total Households: **52,076**

Est. Annual Benefits Issued: \$194,453,568

Most **SNAP** Recipients in **your district** are **Children**, **Elderly**, or **Disabled**.



30%

Children



18%

Elderly



14%

Non-Elderly Disabled



SNAP Economic Impact in your district

Studies* estimate that \$1 in **SNAP** benefits generates \$1.54 in economic activity.

District \$ 194





\$299
Million

Generates:



The Supplemental Nutrition Assistance Program (SNAP) issues monthly electronic benefits that can be used to purchase food at authorized retail food stores. Eligibility and benefit levels are based on household size, income and other factors.

Who Benefits from SNAP?

2,800,000New York Recipients

14% of the population (about 1 out of every 7)

SNAP In Your District

Total Persons: 108.726

Total Households: **59.402**

Est. Annual Benefits Issued: \$255,652,332

Most **SNAP** Recipients in **your district** are **Children**, **Elderly**, or **Disabled**.



36%

Children



14%

Elderly



11%

Non-Elderly Disabled



SNAP Economic Impact in your district

Studies* estimate that \$1 in **SNAP** benefits generates \$1.54 in economic activity.

District \$255 Million
Est. Total:







Generates:

Million







The Supplemental Nutrition Assistance Program (SNAP) issues monthly electronic benefits that can be used to purchase food at authorized retail food stores. Eligibility and benefit levels are based on household size, income and other factors.

Who Benefits from SNAP?

2,800,000New York Recipients

SNAP In Your District

Total Persons: 90.391

Total Households: 51,653

Est. Annual Benefits Issued: \$200,325,276

Most **SNAP** Recipients in **your district** are **Children**, **Elderly**, or **Disabled**.



31%

Children



17%

Elderly



12%

Non-Elderly Disabled



SNAP Economic Impact in your district

Studies* estimate that \$1 in **SNAP** benefits generates \$1.54 in economic activity.

District \$ 2000 Est. Total:





\$308 Million

Generates:



The Supplemental Nutrition Assistance Program (SNAP) issues monthly electronic benefits that can be used to purchase food at authorized retail food stores. Eligibility and benefit levels are based on household size, income and other factors.

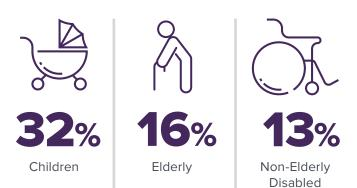
Who Benefits from SNAP?

2,800,000New York Recipients

SNAP In Your District

Total Persons: 83,923 Total Households: 48,192 Est. Annual Benefits Issued: \$182,197,656

Most **SNAP** Recipients in your district are Children, Elderly, or Disabled.





SNAP Economic Impact in your district

Studies* estimate that \$1 in **SNAP** benefits generates \$1.54 in economic activity.

District \$ 182







Generates:



The Supplemental Nutrition Assistance Program (SNAP) issues monthly electronic benefits that can be used to purchase food at authorized retail food stores. Eligibility and benefit levels are based on household size, income and other factors.

Who Benefits from SNAP?

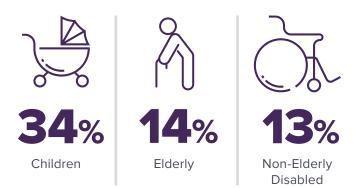
2,800,000New York Recipients

14% of the population (about 1 out of every 7)

SNAP In Your District

Total Persons: 109,702 Total Households: 63,169 Est. Annual Benefits Issued: \$266,883,180

Most **SNAP** Recipients in **your district** are **Children**, **Elderly**, or **Disabled**.





SNAP Economic Impact in your district

Studies* estimate that \$1 in **SNAP** benefits generates \$1.54 in economic activity.



\$411 Million

Generates:



The Supplemental Nutrition Assistance Program (SNAP) issues monthly electronic benefits that can be used to purchase food at authorized retail food stores. Eligibility and benefit levels are based on household size, income and other factors.

Who Benefits from SNAP?

2,800,000New York Recipients

14% of the population (about 1 out of every 7)

SNAP In Your District

Total Persons: **139,732** Total Households: **76,954**

Est. Annual Benefits Issued: \$337,043,472

Most **SNAP** Recipients in your district are Children, Elderly, or Disabled.



53%

Children



14%

Elderly



10%

Non-Elderly Disabled



SNAP Economic Impact in your district

Studies* estimate that \$1 in **SNAP** benefits generates \$1.54 in economic activity.

District \$37 Mill Est. Total:



Generates:

\$519
Million

